







Product Overview

LigoWave unleashes its highest capacity, license-free PTP device with the release of the LigoPTP PRO series product line. Making use of ground breaking 2x2 MiMo technology, the LigoPTP 5-23/5-N PRO delivers real aggregate throughput capability of up to 220 Mbps (110 Mbps full-duplex) combined with high packets-per-second performance.

Additionally, the new product is compatible with previous LigoPTP 5-23 MiMo and LigoPTP 5-N MiMo models. This product enables carrier-class point-to-point capability, ideal for dedicated access or backhaul applications (including VOIP or other small packet applications). The Ligo PTP PRO product family couples flexible channel width capability (20 or 40 MHz) and industry-leading proprietary software mechanisms to set the utmost standard in spectral efficiency.

The LigoPTP 5-23/5-N PRO products feature either an integrated dual-polarized antenna or two N-type connectors. They are housed in rugged, cast aluminum enclosures. Combining digital signal processing, dual polarization antennas and proprietary W-Jet 2 MiMo protocol these bridges have a high spectral efficiency of 7.5bit/Hz.

The LigoPTP 5-23/5-N PRO showcase an array of advanced software mechanisms that provide optimal point-to-point connectivity for high-throughput, long distance links. LigoWave's proprietary PTP mechanisms utilize techniques such as Dynamic Time Division Duplexing (TDD) to dynamically allocate bandwidth in the direction needed,

thus increasing link efficiency and greatly decreasing the impact that distance has on throughput of the link.

The LigoWave point-to-point products also features selective repeat ARQ technology, an enhanced error-correction software mechanism that optimizes data traffic to provide very high throughput over high-bandwidth, long-range links even in the presence of interference.

The new PRO series products have an extremely powerful integrated 28 dBm (+/-2 dBm) radio which allows building solid long-distance links even with an integrated antenna. The output power on highest modulation (MCS 15) is 23 dBm (+/- 2 dBm) which is hard to find elsewhere in the market today.

Gigabit Ethernet port and 802.3 af standard support makes the PRO series product line even more flexible. Improvements on the SURGE and ESD protection side make this product ideal for mission critical and harsh-weather condition installations. SURGE and ESD protection was designed according to IEC 61000-4-2 (ESD) and IEC 61000-4-5 (SURGE) standards.

The LigoPTP 5-23/5-N PRO is also compatible with LigoWave's online link calculator and WNMS, a centralized configuration, firmware, and statistics server offered by LigoWave for remote diagnostic and configuration.





Key Features

• 5 GHz PTP bridge, ideal for:

Dedicated Access

Backhaul

Private networks

- Flexible center channel and channel width capability (20/40 MHz) for throughput optimization
- Radio rate of up to 300Mbps
- True aggregate throughput up to 220 Mbps
- Advanced proprietary W-jet MiMo 2 wireless protocol
- High packet-per-second (PPS) rate ideal for VOIP backhaul applications
- Low packet latency (2ms)
- Great spectral efficiency (7.5 bit/Hz)
- ARQ (Selective Repeat) for very high throughput
- Dynamic TDD for allocating bandwidth in real-time to the direction needed
- Integrated dual-polarized antenna (2 N-type conectors for the LigoPTP 5-N PRO product)

- PoE built-in for single cable installation (802.3 af compatible)
- 1000 BaseT Ethernet port
- 28 dBm (per chain) integrated radio
- · Advanced security technologies
- Comprehensive management features Web GUI

Command line management via SSH

WNMS server support for configuration

SNMP V1/2/3 with traps supporting MIBs:802.11, 802.1x, MIBII Syslog support

Compatible with LigoWave link calculator

Real-time alerts

- · Rugged articulating bracket solution for multi-facet mounting
- OLED screen for antenna alignment
- · IP-67 compliant



W-Jet is Ligowave's proprietary wireless protocol that combines special techniques to achieve superior performance and reliability even over long distances. The W-Jet protocol is the result of years of development and gives Ligowave PTP products the ability to outperform higher cost products on the market while simultaneously reducing the return on investment.

LigoOS overview

Software running on the LigoPTP devices is extremely easy to use and designed with a point-to-point application in mind. The main functionality of the OS is outlined below:

Wireless Modes

- Master
- Slave

Wireless Network Configuration

- W-Jet 2 transparent point-to-point
- SISO/MIMO radios modes
- Selectable Channel Width: 20/40 MHz
- Channel Selection: Automatic/Manual
- Data rate control: Automatic/Manual
- Transmit Power Control: Automatic/Manual
- SSID Broadcast Disabling
- Wireless Security: AES 128-bit encryption
- Adjustable Aggregation Frames
- Multipath protection: ON/OFF
- Comply regulations option: ON/OFF

Device Configuration

- Administrator Access
- · Location: Latitude and Longitude
- OLED control
- HTTP/HTTPS/SSH//SFTP Access
- System alerts
- NTP Client
- SNMP v1/v2c/v3 Support

- · Local system log
- Statistical performance reporting, representation data on a graph

Network Modes

• Transparent Layer 2 Bridge

Network Configuration

- Separate VLAN for management
- VLAN, double VLAN, ISL, MPLS pass-through
- Static and dynamic management IP
- · Supported frame size 3794 bytes

Management

- WNMS agent
- Firmware Recovery via TFTP
- Reset to Factory Defaults
- · Configuration Management: Backup/Restore
- Special Troubleshooting file
- OLED screen


Tools

- Antenna alignment
- Site survey
- Link test
- Spectrum analyzer





OLED screen overview









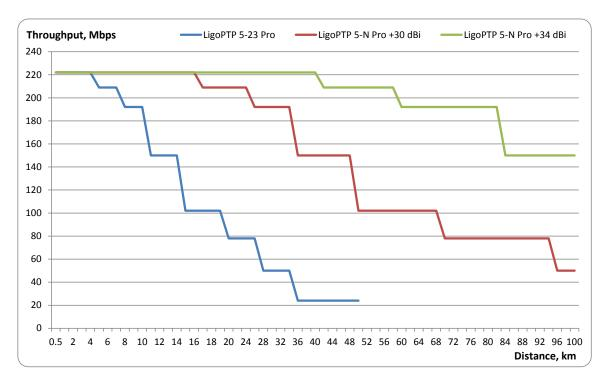
During the antenna alignment procedure current RSSI level of the local and remote unit can be seen After the link deloyment it can be initailly tested with a different packet sizes for additional performance optimization Various statistical information reviewing:

- Wireless settings
- TX/RX information
- Ethernet statistics
- Device information
- IP settings

External OLED screen allows easy rebooting and resetting the unit to defauls

PIN code functionality is available for additional security of the LigoPTP units

LigoPTP PRO distance and throughput graphs



The graph above represents LigoPTP 5-23 PRO and LigoPTP 5-N PRO capacity at different distances. The calculations were done with a 15 dB fade margin and no interference on the link.









WIRELESS NETWORK MANAGEMENT SYSTEM

WNMS is a FREE enterprise grade Wireless Network Management system available for download at LigoWave's website. A single software solution simplifies a large number of management and monitoring tasks for network the administrator. Comprehensive network management software supports several thousand devices. Main WNMS tasks:

- Supporting LigoWave, Deliberant and 3rd party equipment*
- Multiple OS support (Windows, Virtual Machine, Linux)
- Network visualization on Google Maps
- · Configuration and maintenance
- · Monitoring and alerting
- · Smart discovery and provisioning
- · Statistical data collection and reporting
- * For the control and monitoring of 3rd party equipment the SWEAP application is necessary



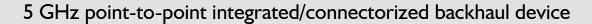
WNMS Cloud is a new mobile way to manage your network. The setup is as easy as 1-2-3 and you get your virtual WNMS server running online. With the current WNMS version LigoWave, Deliberant and 3rd party devices can be monitored and controlled remotely. (3rd party device monitoring and alerting requires additional hardware, working as a data collector).

Highlights:

- Easy and quick WNMS server setup
- · World-wide availability
- High reliability (based on Amazon cloud)
- Strong security (HTTPS and OpenVPN)
- No hardware and maintenance costs reduces CAPEX and OPEX
- Third party equipment monitoring through WNMS remote agent (SWEAP application)*

^{*}Need additional hardware to run SWEAP application







LinkCalc™

Link calculator is a link planning tool available online. The link calculator allows users to calculate link perfor-mance expectations taking into account geographical information, distance between the units, antenna height and gain, transmit power, and other factors in order to choose the most suitable product available from the LigoWave and Deliberant extensive product portfolios. In addition, custom calculations using other vendors' equipment specs can be used, making link calculator the ultimate link planning tool.











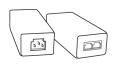
Maps integration

Downloadable PDF reports

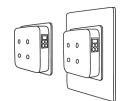
PTP and PTMP mode support

Online storage for saved calculations

Package contents:



48 V 802.3 af PoE with grounding and lightining protection



LigoPTP 5-23/5-N PRO outdoor unit



Professional mounting kit

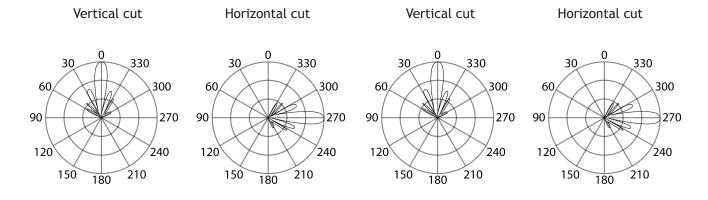


Quick install guide

Antenna patterns (only for LigoPTP 5-23 PRO product):

RF patterns (vertical)

RF pattern (horizontal)





Sales offices:

FMFA.

Veiveriu 150-IIIa. Kaunas, LT-46931, Lithuania

Sauletekio al. 15-610, Vilnius, LT-20000, Lithuania

Americas:

138 Mountain Brook Dr. Canton, GA 30115, USA

984 Shetland Ave. Winter Springs, FL 32708 USA

Asia Pacific:

China-Beijing

Room 602, Everlast Plaza, No. 39, Anding Road, Chaoyang District, Beijing, China 100029

China-Shanghai

4H, No. 92, Guiping Road, Zuhui District, Shanghai, China 200233

China-Huizhou

No. 6, Huifeng East 2 Road, Zhongkai Hi-Tech Industrial Development Zone Huizhou, Guangdong, China

China-Shenzen

No. 9, Dragon Jade Industrial District, Bantian Village Buji Town Longgang District, Shenzhen, China

Hong-Kong

Unit A, 25/F., MG Tower 133 Hoi Bun Road, Kwun Tong Kowloon, Hong Kong

Singapore

60 Kaki Bukit Place, #08-04/05 Eunos Tech Park, Singapore 415979

Gedung Starpage Jl. Salemba Tengah No. 5 Lt. 3, Jakarta Pusat, Indonesia

12F., No.33 Sec. 2, Roosevelt Road, Taipei, Taiwan

Malaysia

No. 17 Jalan P2/12, Bandar Teknologi Kajang, 43500 Semenyih, Selangor, Malaysia

Philippines

3rd Floor. ETPI Bldg. #2161 Soler St, Conner Calero St. Sta Cruz, Manila City, Philippines

Thailand

169 Soi Sirindhorn 7, Charansanitwong Road, Bangbamru, Bangplad, Bangkok 10700, Thailand

India

New No. 6, Old No. 16, Rajagopalan Street, Valmiki Nagar, Thiruvanmiyur, Chennai 600041, India

Radio specifications

Proprietary W-Jet protocol, 2x2 MIMO Wireless technology

Operating mode Point-to-point

5.150 - 5.915 GHz (country dependent - FCC 5.745 to 5.825 GHz) Radio frequency band

Channel size Configurable 20, 40 MHz

Max transmit power 28 (+/- 2) dBm*

BPSK, QPSK, 16QAM, 64QAM Modulation schemes

Receive sensitivity Varying between -94 and -72 dBm depending on modulation and

channel size

FEC, Selective ARQ Error correction Duplexing scheme

Dynamic time division duplex

Antenna

Polarization

Integrated directional panel (LigoPTP 5-23 PRO) or 2 N-Type con-Type

> nectors (LigoPTP 5-N PRO) Dual (LigoPTP 5-23 PRO) 23/23 dBi (LigoPTP 5-23 PRO)

Gain V/H 3dB Beam-width V/H 8/8 degrees (LigoPTP 5-23 PRO)

Data Interface

10/100/1000 BaseT Physical interface Ethernet IEEE 802.3 Protocol

Connector type R 145

Surge protection Built-in (IEC 61000-4-2 (ESD) and IEC 61000-4-5 (SURGE))

Link performance

Real data throughput 220 Mbps aggregate (110 Mbps full-duplex)

Max packets per second 60,000

Packet latency 2 ms (64 bytes packet) Recommended link distance** More than 100 km (62,17 mi)

Security

Hardware based AES Data encryption

Physical

Dimensions (PTP 5-N PRO) Width 218 mm (8.5 "), height 218 mm (8.5 "), depth 70 mm (2.7 ") Dimensions (PTP 5-23 PRO) Width 335 mm (13 "), height 335 mm (13 "), depth 90 mm (3.5 ")

Weight (PTP 5-N PRO) 2 kg (4.4 lb) (mount included) Weight (PTP 5-23 PRO) 3.3 kg (7.3 lb) (mount included) Power supply 48 VDC, active PoE (802.3af)

Power source 100 - 240 VAC via included adapter

Power consumption 8 W

Environmental

-40°C (-40 F) ~ +85°C (+185 F) Operating temperature 0 ~ 90 % (non-condensing) Humidity

Management

Installation assistant OLED screen

User-friendly web GUI, SSH CLI, SNMP v1/2c/3 with traps, centrali-System configuration interfaces

zed Remote

Management system WNMS, WNMS Cloud

Regulatory

Certification FCC/IC/CE Ingress protection IP-67 RoHs Compliant

Copyright © 2007-2012 LigoWave LLC. All rights reserved. LigoWave, and the LigoWave logo, are trademarks of LigoWave LLC. While every effort is made to ensure the information given herein is accurate, LigoWave does not accept liability for any errors or omissions. Specifications and other information in this document are subject to change without notice. To learn more about LigoWave products, visit www.ligowave.com

^{*} Country dependent

^{**} Link distance recommendation with an external antenna